

MPR: 14.00% Jul'22 Inflation Rate: 19.64% Q2 2022 Real GDP: 3.54%

Yield YTD

 $\mathsf{PPT}\,\Delta$ 

0.008

0.014

0.007

0.004

Yield

YTD

ΡΡΤ Δ

0.051

0.037

0.035

Offer yield

13.04%

13.68%

13.68%

13.65%

Daily ∆

(0.28)

(0.34)

(0.64)

Offer

Yield

9.38%

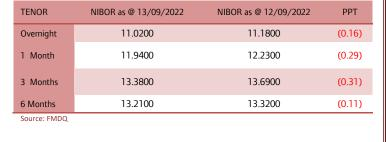
12.28%

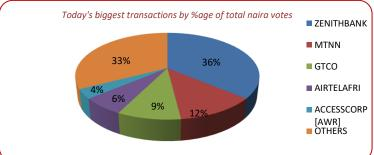
12.12%

Equities Market Closes Flat as Investors Gain N1.09 billion; NIBOR Falls for All Maturities on Financial Liquidity Ease...

The domestic stock market index closed slightly firmer following a choppy day on Tuesday as stocks battled to find direction. Consequently, the year-to-date gain of the local bourse remained unchanged at 16.18% despite the Exchange printing a higher number of losers (16) than gainers (13). Notably, at the close of trading today, MULTIVERSE gained 10.00% to lead the best five-performing stocks. FIDELITYBK (+3.02%), HONEYFLOUR (+2.64%), and WAPCO (+1.65%) also closed positive, while REDSTAREX (-10.00%), COURTVILLE (-2.08%), TRANSCORP (-0.93%), DANGSUGAR (-0.60%), and ZENITHBANK (-0.25%) closed negative. However, performance across sub-sector gauges tracked failed to reflect market performance, as three of the five indices tracked closed in the red, with the NGX Banking index, NGX Insurance index, and the NGX Consumer Goods index sliding by 0.09%, 1.12%, and 0.02%, respectively. The NGX Industrial indices gained by 0.14%, while the NGX Oil/Gas index remained unchanged. Elsewhere, market activity was brisk today, as the volume and value of stocks traded increased by 85.05% and 277.17% to N160.24 million and N1.49 billion, respectively. ZENITHBANK (536.65 million shares), COURTVILLE (11.33 million shares), and TRANSCORP (16.99 million shares) were the three most actively traded equities by volume; by value, ZENITHBANK (N536.65 million), MTNN (N178.05 million), and GTCO (N140.13 million).







TENOR	NITTY as @ 13/09/2022	NITTY as @ 12/09/2022	PPT
1Month	6.1200	5.9100	0.21
3 Months	6.8000	6.7200	0.08
6 Months	7.7900	8.1100	(0.32)
12 Months	9.2600	9.3200	(0.06)

Daily A

0.00

0.00

0.00

0.00

Bid

Price

110.80

92.98

116.00

95.22

MARKET STATISTICS	CLOSE	PREVIOUS	TODAY'S %	YTD %
All Share Index (ASI)	49,627.72	49,625.71	0.00	16.179
Deals	3,847	3,377	13.92	
Volume (millions)	160.24	86.59	85.05	
Value (₦′ Millions)	1,487.98	1,170.08	27.17	
Market Cap (₩ billions)	26,768.30	26,767.21	0.00	20.054

ource:	FMDQ

**Bond Name** 

16.29% FGN

MAR 2027 12.50% FGN

MAR 2035 16.25% FGN

APR 2037 12.98% FGN

MAR 2050 Source: FMDQ

Eurobond Name	Maturity (Years)	Bid Price
6.375% JUL 12, 2023	10	97.65
7.69% FEB 23, 2038	20	68.57
7.62% NOV 28, 2047	30	64.77

Maturity

(Years)

10

15

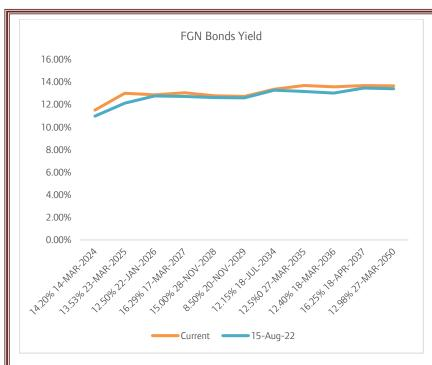
20

30

SECTORED INDICES	CLOSE	PREVIOUS	TODAY'S % Δ
NGX BANKING	384.80	385.13	(0.09)
NGX INSURANCE	179.07	181.10	(1.12)
NGX CONSUMER GOODS	607.70	607.83	(0.02)
NGX OIL/GAS	533.01	533.01	0.00
NGX IND	1,791.67	1,789.16	0.14
Source: NGX, Cowry Research, FMDQ			

Source: FMDQ





USD/NGN Exchange Rate	13/09/2022	09/09/2022	Daily %
I&E FX	436.04	436.5	0.11%.
Parallel	708	708	0.00%

Major Currencies	13/09/2022	Daily %	Yearly %	
EURUSD	1.00072	-1.19%.	-15.18%.	
GBPUSD	1.15285	-1.33%.	-16.49%.	
USDCHF	0.96044	0.72%	4.37%	
USDRUB	59.863	0.40%	-17.89%.	
AUDUSD	0.67704	-1.79%.	-7.46%.	
NZDUSD	0.60171	-1.94%.	-15.20%.	
USDJPY	144.291	1.17%	31.47%	
USDCNY	6.97957	0.91%	8.42%	
USDINR	79.533	0.23%	8.00%	

Commodities	13/09/2022	Daily%	Yearly %
Crude Oil, \$/bbl	87.311	-0.53%.	23.90%
Brent, \$/bbl	92.887	-1.18%.	26.08%
Natural Gas, \$/MMBtu	8.2969	0.58%	57.77%
Coal, \$/T	438	0.46%	146.83%
Gold, \$/t.oz	1705.17	-1.10%.	-5.49%.
Wheat, \$/Bu	850.72	1.13%	21.52%
Palm Oil, MYR/T	3898	5.84%	-10.18%.
Cocoa, \$/T	2386	1.10%	-10.87%.

### Money Market

NIBOR decreased for all maturities tracked as banks with liquidity demanded lower rates. As a result, the overnight lending rate and open buyback rate both declined by 35 basis points (bps) to 7.50% and 8.00%, respectively. NITTY, on the other hand, moved in mixed directions

#### **Bonds Market**

FGN bond values remained unchanged in the OTC bond market for the majority of maturities tracked. On the flip side, the value of FGN Eurobonds depreciated for most maturities due to renewed sell pressure.

### Foreign Exchange Market

The Naira strengthened against the US dollar at the I&E windows, rising 0.11% to N436.04 from N436.50. However, the parallel market rate remained unchanged at N708.

#### Global Oil Market

As of 4:00 PM GMT+1, Brent crude is down 0.53% to \$87.31 a barrel. Likewise, WTI crude oil fell 1.18% to \$92.89 per barrel. This was driven by the high US August inflation figure being greater than market projections, prompting fears of another significant interest rate hike by the US Federal Reserve next week.

Source: FMDQ, Cowry Research



Corporate Bond Issuer	Description	Issue Date	Maturity Date	Coupon (%)	Yield (%)	Daily ∆
*TRANSCORP HOTELS PLC	16.00 TRANSCORP I 26-OCT-2022	26-Oct-15	26-Oct-22	1.24	12.47	0.01
LAPO MFB SPV PLC	17.75 LAPO MFB 19-DEC-2022	20-Dec-17	19-Dec-22	3.15	15.13	0.00
FBNQUEST MERCHANT BANK FUNDING SPV PLC	10.50 FBNQ SPV I 5-FEB-2023	05-Feb-20	05-Feb-23	5.00	12.15	(0.02)
FLOUR MILLS OF NIGERIA PLC	10.00 FLOURMILLS IIIA 27-FEB-2023	27-Feb-20	27-Feb-23	12.50	13.64	(0.03)
*C & I LEASING PLC	16.54 C&I LEASING I 11-JUN-2023	11-Jul-18	11-Jun-23	1.88	13.51	(0.03)
STERLING INV. MGT. PLC	16.50 STERLING INV. 3-AUG-2023	03-Aug-16	03-Aug-23	7.97	9.82	0.02
WEMA FUNDING SPV PLC	18.50 WEMA FUNDING SPV I 11-OCT- 2023	12-Oct-16	11-Oct-23	6.30	9.86	0.01
MIXTA REAL ESTATE PLC	16.50 MIXTA IIA 12-OCT-2023	12-Oct-18	12-Oct-23	2.96	9.88	0.01
MIXTA REAL ESTATE PLC	17.75 MIXTA IIB 12-OCT-2023	12-Oct-18	12-Oct-23	2.32	15.58	0.01
FLOUR MILLS OF NIGERIA PLC	16.00 FLOURMILLS II 30-OCT-2023	01-Nov-18	30-Oct-23	10.00	10.38	0.01
STANBIC IBTC	15.75 STANBIC I 5-DEC-2023	17-Dec-18	05-Dec-23	30.00	10.80	0.01
FCMB LIMITED	17.25 FCMB III 8-DEC-2023	09-Dec-16	08-Dec-23	5.10	11.21	0.01
DANGOTE CEMENT PLC	11.25 DANGCEM IA 30-MAY-2024	26-May-21	30-May-24	3.64	12.82	0.02
CERPAC RECEIVABLES FUNDING SPV PLC	18.25 CERPAC-SPV 15-JAN-2025	29-Jan-18	15-Jan-25	0.69	16.37	(0.01)
FLOUR MILLS OF NIGERIA PLC	11.10 FLOURMILLS IIIB 27-FEB-2025	27-Feb-20	27-Feb-25	7.50	17.01	(0.01)
LAPO MFB SPV PLC	13.00 LAPO MFB II 30-MAR-2025	30-Mar-20	30-Mar-25	6.20	14.20	(0.01)
DANGOTE CEMENT PLC	12.50 DANGCEM I 30-APR-2025	24-Apr-20	30-Apr-25	100.00	15.79	(0.03)
CERPAC RECEIVABLES FUNDING SPV PLC	15.25 CERPAC-SPV I 7-MAY-2025	07-May-18	07-May-25	3.08	12.58	(0.04)
UNITED CAPITAL PLC	12.50 UNICAP I 28-MAY-2025	28-May-20	28-May-25	6.71	14.35	0.03
CERPAC RECEIVABLES FUNDING SPV PLC	15.50 CERPAC-SPV II 15-JUL-2025	11-Jul-18	15-Jul-25	0.42	12.21	(0.04)
UNION BANK OF NIGERIA PLC	15.75 UNION II 3-SEP-2025	07-Sep-18	03-Sep-25	6.31	14.34	(0.07)
STERLING INV. MGT. PLC	16.25 STERLING INV. II 6-OCT-2025	05-Oct-18	06-Oct-25	32.90	16.65	(80.0)
WEMA FUNDING SPV PLC	16.50 WEMA FUNDING SPV II 12-OCT-2025	12-Oct-18	12-Oct-25	17.68	16.70	(80.0)
CORONATION MB FUNDING SPV PLC	6.25 CORO MB SPV I 30-NOV-2025	30-Nov-20	30-Nov-25	25.00	15.31	(80.0)
FLOUR MILLS OF NIGERIA PLC	5.50 FLOURMILLS IV A 15-DEC-2025	14-Dec-20	15-Dec-25	4.89	13.90	(0.09)
CARDINALSTONE FINANCING SPV PLC	7.00 CARDINAL SPV I 30-DEC-2025	30-Dec-20	30-Dec-25	5.00	13.37	0.00

www.cowryasset.com



Corporate Bond Issuer	Description	Issue Date	Maturity Date	Coupon (%)	Yield (%)	Daily <b>Δ</b>
FSDH FUNDING SPV PLC	8.50 FSDH SPV PLC IA 16-FEB-2026	16-Feb-21	16-Feb-26	7.05	13.89	(0.10)
FSDH FUNDING SPV PLC	8.00 FSDH SPV PLC IB 16-FEB-2026	16-Feb-21	16-Feb-26	4.95	13.89	(0.10)
MECURE INDUSTRIES FUNDING SPV PLC	13.00 MECURE SPV PLC I 31-MAR-2026	31-Mar-21	31-Mar-26	3.00	15.13	0.00
DANGOTE CEMENT PLC	12.50 DANGCEM IB 30-MAY-2026	26-May-21	30-May-26	10.45	13.92	(80.0)
ACCESS BANK PLC	15.50 ACCESS BANK 23-JUL-2026	23-Jul-19	23-Jul-26	30.00	15.85	(80.0)
SUNDRY FOODS FUNDING SPV PLC	13.50 SUNDRY SPV PLC I 15-DEC-2026	15-Dec-21	15-Dec-26	2.49	14.22	(0.03)
EAT & GO FINANCE SPV PLC	14.25 EAT & GO FINANCE SPV 17-DEC-2026	17-Dec-19	17-Dec-26	10.35	15.35	(0.01)
DANGOTE CEMENT PLC	11.85 DANGCEM IIA 30-APR-2027	27-Apr-22	30-Apr-27	4.27	14.07	0.00
AXXELA FUNDING 1 PLC	14.30 AXXELA I 20-MAY-2027	20-May-20	20-May-27	11.50	15.71	(0.04)
ACCELEREX SPV PLC	14.00 ACSP I 15-JUN-2027	15-Jun-22	15-Jun-27	2.28	16.23	(0.05)
NOVAMBL INVESTMENTS SPV PLC	12.00 NOVAMBL SPV I 23-JUL-2027	23-Jul-20	23-Jul-27	10.00	17.03	0.00
*NMRC	7.20 NMRC III 2-NOV-2027	02-Nov-20	02-Nov-27	6.11	16.44	(0.03)
VIATHAN FUNDING PLC	16.00 VIATHAN (GTD) 14-DEC-2027	15-Dec-17	14-Dec-27	8.07	13.91	(80.0)
FLOUR MILLS OF NIGERIA PLC	6.25 FLOURMILLS IV B 14-DEC-2027	14-Dec-20	14-Dec-27	25.00	14.67	0.00
BUA CEMENT PLC	7.50 BUACEM I 30-DEC-2027	30-Dec-20	30-Dec-27	115.00	13.89	(0.10)
MTN NIGERIA COMMUNICATIONS PLC	13.00 MTN COM PLC I 5-MAY-2028	05-May-21	05-May-28	110.00	14.01	0.00
DANGOTE CEMENT PLC	13.50 DANGCEM IC 30-MAY-2028	26-May-21	30-May-28	35.91	13.92	0.00
C&I LEASING PLC	15.50 C&I LEASING II 3-JUN-2028	03-Jun-21	03-Jun-28	10.00	15.56	(0.07)
CERPAC RECEIVABLES FUNDING SPV PLC	14.50 CERPAC-SPV III 15-JUL-2028	10-Sep-21	15-Jul-28	1.25	16.30	(0.02)
ARDOVA PLC	13.30 ARDOVA PLC IA 12-NOV-2028	12-Nov-21	12-Nov-28	11.44	14.42	(0.09)
EAT & GO FINANCE SPV PLC	13.25 EAT & GO FINANCE SPV 8-MAR-2029	08-Mar-22	08-Mar-29	3.50	16.17	0.00
PRESCO PLC	12.85 PRESCO PLC 5-APR-2029	05-Apr-22	05-Apr-29	34.50	14.96	0.00
DANGOTE CEMENT PLC	12.35 DANGCEM IIB 30-APR-2029	27-Apr-22	30-Apr-29	23.34	13.80	0.00
UNION BANK OF NIGERIA PLC	16.20 UNION III 27-JUN-2029	27-Jun-19	27-Jun-29	30.00	16.03	0.00
*NMRC	14.90 NMRC I 29-JUL-2030	29-Jul-15	29-Jul-30	6.26	14.03	0.00
TSL SPV PLC	10.00 TSL SPV I (GTD) 6-OCT-2030	06-Oct-20	06-Oct-30	12.00	15.68	0.00
FBNQ MB FUNDING SPV PLC	6.25 FBNQ MB SPV II 16-DEC-2030	16-Dec-20	16-Dec-30	8.00	13.86	0.00
FIDELITY BANK PLC	8.50 FIDELITY I 7-JAN-2031	07-Jan-21	07-Jan-31	41.21	13.87	0.00
PRIMERO BRT SECURITISATION SPV PLC	17.00 PRIMERO BRT-SPV 27-OCT-2031	24-May-19	27-Oct-31	14.55	15.73	0.00
MTN NIGERIA COMMUNICATIONS PLC	12.75 MTN COM PLC II 4-NOV-2031	04-Nov-21	04-Nov-31	90.00	13.86	0.00
ARDOVA PLC	13.65 ARDOVA PLC IB 12-NOV-2031	12-Nov-21	12-Nov-31	13.86	14.74	0.00
GPC-SPV COMPANY PLC	13.00 GPC SPV PLC (GTD) 23-NOV-2031	23-Nov-21	23-Nov-31	20.00	13.80	0.00
PAT DIGITAL INFRA FUND SPV PLC	13.25 PAT SPV PLC (GTD) 2-FEB-2032	02-Feb-22	02-Feb-32	10.00	14.01	0.00
DANGOTE CEMENT PLC	13.00 DANGCEM IIC 30-APR-2032	27-Apr-22	30-Apr-32	88.40	14.57	0.00
*NMRC	13.80 NMRC II 15-MAR-2033	21-May-18	15-Mar-33	9.78	13.68	0.00
GEL UTILITY FUNDING SPV PLC	15.15 GEL UTILITY-SPV (GTD) 28-AUG-2034	28-Aug-19	28-Aug-34	12.64	14.37	0.00
LFZC FUNDING SPV PLC	13.25 LFZC II 16-MAR-2042	10-May-22	16-Mar-42	25.00	14.67	0.00

www.cowryasset.com